
M5-9 CRF SCHOOLS 14
REPORT OF THE TRUSTES OF TRUST FUNDS FOR THE TOWN OF MERRIMACK, NH
FOR PERSON DRIVES 10, 2016
CAPITAL RESERVE FUND SCHOOL DISTRICT
ACTUAL RESERVE FUND SCHOOL DISTRICT
ACTUAL RESERVE FUND SCHOOL DISTRI

						Principal					Income						Year to Date (YTD)		
DATE OF	NAME OF		HOW	BALANCE BEGIN	NEW FUNDS	CASH GAIN		BALANCE	BALANCE BEGIN	INCOME I	DURING PERIOD	EXPENDED	BALANCE	GRAND TOTAL		CASH			
CREATION	TRUST FUND	PURPOSE	INVESTED	OF MONTH	CREATED	OR LOSSES	WITHDRAWALS	END OF MONTH	OF MONTH	%	AMOUNT	DURING PERIOD	END OF MONTH	PRINC & INC	NEW FUNDS	GAIN OR LOSS	WITHDRAWALS	INCOME	EXPENDED
								JULY 31, 2015					JULY 31, 2015	JULY 31, 2015					
2007	SCHOOL ASBESTOS FUND	SCHOOL	CD/US TREAS	51,864.20				51,864.20	(1,556.62)	0.0780	(1.89)		(1,558.51)	50,305.69				(1.89)	
2003	REMEDIAL READING AND MATH	SCHOOL	CD/US TREAS	90,561.13				90,561.13	(1,299.57)	0.1362	(3.31)		(1,302.88)	89,258.25				(3.31)	
2001	SPECIAL EDUCATION	SCHOOL	CD/US TREAS	495,353.10				495,353.10	2,212.54	0.7449	(18.07)		2,194.47	497,547.57				(18.07)	
1997	MUNI SWR/THROT FERRY SCHOOL	SCHOOL	CD/US TREAS																
1995	SCHOOL BUILDING CONSTRUCTION	SCHOOL	CD/US TREAS																
1992	SCHOOL ROOF	SCHOOL	CD/US TREAS	(2,990.75)				(2,990.75)	6,413.63	(0.0045)	0.11		6,413.74	3,422.99				0.11	
1992	SCHOOL REPAVING	SCHOOL	CD/US TREAS	(1,227.29)				(1,227.29)	2,542.15	(0.0018)	0.05		2,542.20	1,314.91				0.05	
2004	SCHOOL DISTRICT REPAIR FUND	SCHOOL	CD/US TREAS	31,439.61				31,439.61	(3,722.60)	0.0473	(1.15)		(3,723.75)	27,715.86				(1.15)	
2004	MASTRICOLA RENOVATIONS	SCHOOL	CD/US TREAS																
															l				
	TOTALS			665,000.00				665,000.00	4,589.53	1.00	(24.26)		4,565.27	669,565.27	-			(24.26)	

MARKET VALUE JULY 31, 2015 670,029.02 **Income Amount = Income net of fees (\$137.32)



MS-9 CRF SCHOOLS 14
REPORT OF THE TRUSTES OF TRUST FUNDS FOR THE TOWN OF MERRIMACK, NH
FOR PERIOD ENDING JUNE 30, 2016
CAPITAL RESERVE FUND SCHOOL DISTRICT

CAPITAL	IESERVE FUND SCHOOL DISTRICT	
AS OF:	AUGUST 31, 2015	

						Principal					Income					1	Year to Date (YTD)		
DATE OF	NAME OF		HOW	BALANCE BEGIN	NEW FUNDS	CASH GAIN		BALANCE	BALANCE BEGIN	INCOME D	URING PERIOD	EXPENDED	BALANCE	GRAND TOTAL	,	CASH			
CREATION	TRUST FUND	PURPOSE	INVESTED	OF MONTH	CREATED	OR LOSSES	WITHDRAWALS	END OF MONTH	OF MONTH	%	AMOUNT	DURING PERIOD	END OF MONTH	PRINC & INC	NEW FUNDS	GAIN OR LOSS	WITHDRAWALS	INCOME	EXPENDED
								AUGUST 31, 2015					AUGUST 31, 2015	AUGUST 31, 2015					
2007	SCHOOL ASBESTOS FUND	SCHOOL	CD/US TREAS	51,864.20				51,864.20	(1,558.51)	0.0780	79.03		(1,479.48)	50,384.72				77.14	
2003	REMEDIAL READING AND MATH	SCHOOL	CD/US TREAS	90,561.13				90,561.13	(1,302.88)	0.1362	138.00		(1,164.88)	89,396.25				134.69	
2001	SPECIAL EDUCATION	SCHOOL	CD/US TREAS	495,353.10				495,353.10	2,194.47	0.7448	754.65		2,949.12	498,302.22				736.58	
1997	MUNI SWR/THROT FERRY SCHOOL	SCHOOL	CD/US TREAS							0.0000									
1995	SCHOOL BUILDING CONSTRUCTION	SCHOOL	CD/US TREAS							0.0000									
1992	SCHOOL ROOF	SCHOOL	CD/US TREAS	(2,990.75)				(2,990.75)	6,413.74	-0.0045	(4.56)		6,409.18	3,418.43				(4.45)	
1992	SCHOOL REPAVING	SCHOOL	CD/US TREAS	(1,227.29)				(1,227.29)	2,542.20	-0.0018	(1.82)		2,540.38	1,313.09				(1.77)	
2004	SCHOOL DISTRICT REPAIR FUND	SCHOOL	CD/US TREAS	31,439.61				31,439.61	(3,723.75)	0.0473	47.93		(3,675.82)	27,763.79				46.78	
2004	MASTRICOLA RENOVATIONS	SCHOOL	CD/US TREAS							0.0000									
	TOTALS			665,000.00				665,000.00	4,565.27	1.0000	1,013.23		5,578.50	670,578.50				988.97	


**Income Amount = Income set of fee (5.141.90)



MS-9 CRF SCHOOLS 14
REPORT OF THE TRUSTEES OF TRUST FUNDS FOR THE TOWN OF MERRIMACK, NH
FOR PERIOR DINONG JUNE 30, 2016
CAPITAL RESERVE FUND SCHOOL DISTRICT
AS OF: SEPTEMBER 30, 2015

						Principal					Income					,	Year to Date (YTD)		
DATE OF	NAME OF		HOW	BALANCE BEGIN	NEW FUNDS	CASH GAIN		BALANCE	BALANCE BEGIN	INCOME D	URING PERIOD	EXPENDED	BALANCE	GRAND TOTAL	,	CASH			
CREATION	TRUST FUND	PURPOSE	INVESTED	OF MONTH	CREATED	OR LOSSES	WITHDRAWAL	END OF MONTH	OF MONTH	%	AMOUNT	DURING PERIOD	END OF MONTH	PRINC & INC	NEW FUNDS	GAIN OR LOSS	WITHDRAWALS	INCOME	EXPENDED
								SEPTEMBER 30, 201	i				SEPTEMBER 30, 2015	SEPTEMBER 30, 2015					
2007	SCHOOL ASBESTOS FUND	SCHOOL	CD/US TREAS	51,864.20				51,864.20	(1,479.48)	0.0780	(1.94)		(1,481.42)	50,382.78				75.20	
2003	REMEDIAL READING AND MATH	SCHOOL	CD/US TREAS	90,561.13				90,561.13	(1,164.88)	0.1362	(3.39)		(1,168.27)	89,392.86				131.30	
2001	SPECIAL EDUCATION	SCHOOL	CD/US TREAS	495,353.10				495,353.10	2,949.12	0.7448	(18.56)		2,930.56	498,283.66				718.02	
1997	MUNI SWR/THROT FERRY SCHOOL	SCHOOL	CD/US TREAS							0.0000									
1995	SCHOOL BUILDING CONSTRUCTION	SCHOOL	CD/US TREAS							0.0000									
1992	SCHOOL ROOF	SCHOOL	CD/US TREAS	(2,990.75)				(2,990.75)	6,409.18	-0.0045	0.11		6,409.29	3,418.54				(4.34)	
1992	SCHOOL REPAVING	SCHOOL	CD/US TREAS	(1,227.29)				(1,227.29)	2,540.38	-0.0018	0.05		2,540.43	1,313.14				(1.72)	
2004	SCHOOL DISTRICT REPAIR FUND	SCHOOL	CD/US TREAS	31,439.61				31,439.61	(3,675.82)	0.0473	(1.18)		(3,677.00)	27,762.61				45.60	
2004	MASTRICOLA RENOVATIONS	SCHOOL	CD/US TREAS							0.0000									
	TOTALS			665,000.00				665,000.00	5,578.50	1.0000	(24.91)		5,553.59	670,553.59			-	964.06	

MARKET VALUE SEPTEMBER 30, 2015 670,838.34 **Income Amount = Income net of fees (\$142.08)



M5-9 CRF SCHOOLS 14
REPORT OF THE TRUSTESS OF TRUST FUNDS FOR THE TOWN OF MERRIMACK, NH
FOR PERSON DRONG JUNE 30, 2016
CAPITAL RISERVE FUND SCHOOL DISTRICT
AS OF: OCTOBER 31, 2015


						Principal					Income					1	ear to Date (YTD)		
DATE OF	NAME OF		HOW	BALANCE BEGIN	NEW FUNDS	CASH GAIN		BALANCE	BALANCE BEGIN	INCOME D	URING PERIOD	EXPENDED	BALANCE	GRAND TOTAL		CASH			
CREATION	TRUST FUND	PURPOSE	INVESTED	OF MONTH	CREATED	OR LOSSES	WITHDRAWALS		OF MONTH	%	AMOUNT	DURING PERIOD	END OF MONTH	PRINC & INC	NEW FUNDS	GAIN OR LOSS	WITHDRAWALS	INCOME	EXPENDED
								CTOBER 31, 2015					OCTOBER 31, 2015	OCTOBER 31, 2015					
2007	SCHOOL ASBESTOS FUND	SCHOOL	CD/US TREAS	51,864.20				51,864.20	(1,481.42)	0.0780	16.25		(1,465.17)	50,399.03				91.45	
2003	REMEDIAL READING AND MATH	SCHOOL	CD/US TREAS	90,561.13				90,561.13	(1,168.27)	0.1362	28.37		(1,139.90)	89,421.23				159.67	
2001	SPECIAL EDUCATION	SCHOOL	CD/US TREAS	495,353.10				495,353.10	2,930.56	0.7448	155.12		3,085.68	498,438.78				873.14	
1997	MUNI SWR/THROT FERRY SCHOOL	SCHOOL	CD/US TREAS							0.0000									
1995	SCHOOL BUILDING CONSTRUCTION	SCHOOL	CD/US TREAS							0.0000									
1992	SCHOOL ROOF	SCHOOL	CD/US TREAS	(2,990.75)				(2,990.75)	6,409.29	-0.0045	(0.94)		6,408.35	3,417.60				(5.28)	
1992	SCHOOL REPAVING	SCHOOL	CD/US TREAS	(1.227.29)				(1.227.29)	2.540.43	-0.0018	(0.37)		2.540.06	1.312.77				(2.09)	
2004	SCHOOL DISTRICT REPAIR FUND	SCHOOL	CD/US TREAS	31.439.61				31,439,61	(3.677.00)	0.0473	9.85		(3.667.15)	27,772,46				55.45	
2004	MASTRICOLA RENOVATIONS	SCHOOL	CD/US TREAS							0.0000		-							
	TOTALS			665,000.00				665,000.00	5,553.59	1.0000	208.28	-	5,761.87	670,761.87			-	1,172.34	

**Income Amount = Income net of fees (\$327.47)

MS-9 CRF SCHOOLS 14
REPORT OF THE TRUSTES OF TRUST FUNDS FOR THE TOWN OF MERRIMACK, NH
FOR PERSON ENDING SIME 30, 2015
COMPAR MESSIVE PURSON SIME 30, 2015
COMPAR MESSIVE PURSON
FOR MOVEMBER 30, 2015

						Principal					Income					1	ear to Date (YTD)		
DATE OF	NAME OF		HOW	BALANCE BEGIN	NEW FUNDS	CASH GAIN		BALANCE	BALANCE BEGIN	INCOME D	URING PERIOD	EXPENDED	BALANCE	GRAND TOTAL	,	CASH			
CREATION	TRUST FUND	PURPOSE	INVESTED	OF MONTH	CREATED	OR LOSSES	WITHDRAWAL	S END OF MONTH	OF MONTH	%	AMOUNT	DURING PERIOD	END OF MONTH	PRINC & INC	NEW FUNDS	GAIN OR LOSS	WITHDRAWALS	INCOME	EXPENDED
								NOVEMBER 30, 201	5				NOVEMBER 30, 2015	NOVEMBER 30, 2015					
2007	SCHOOL ASBESTOS FUND	SCHOOL	CD/US TREAS	51,864.20				51,864.20	(1,465.17)	0.0780	2.68		(1,462.49)	50,401.71				94.13	
2003	REMEDIAL READING AND MATH	SCHOOL	CD/US TREAS	90,561.13				90,561.13	(1,139.90)	0.1362	4.68		(1,135.22)	89,425.91				164.35	
2001	SPECIAL EDUCATION	SCHOOL	CD/US TREAS	495,353.10				495,353.10	3,085.68	0.7448	25.58		3,111.26	498,464.36				898.72	
1997	MUNI SWR/THROT FERRY SCHOOL	SCHOOL	CD/US TREAS							0.0000									
1995	SCHOOL BUILDING CONSTRUCTION	SCHOOL	CD/US TREAS							0.0000									
1992	SCHOOL ROOF	SCHOOL	CD/US TREAS	(2,990.75)				(2,990.75)	6,408.35	-0.0045	(0.15)		6,408.20	3,417.45				(5.43)	
1992	SCHOOL REPAVING	SCHOOL	CD/US TREAS	(1,227.29)				(1,227.29)	2,540.06	-0.0018	(0.06)		2,540.00	1,312.71				(2.15)	
2004	SCHOOL DISTRICT REPAIR FUND	SCHOOL	CD/US TREAS	31,439.61				31,439.61	(3,667.15)	0.0473	1.63		(3,665.52)	27,774.09				57.08	
2004	MASTRICOLA RENOVATIONS	SCHOOL	CD/US TREAS							0.0000									
	TOTALS			665,000.00				665,000.00	5,761.87	1.0000	34.36		5,796.23	670,796.23			-	1,206.70	

**Income Amount = Income net of fee (\$142.08)



M5-9 CRF SCHOOLS 14
REPORT OF THE TRUSTESS OF TRUST FUNDS FOR THE TOWN OF MERRIMACK, NH
FOR PERSON DRIVES BY, 2026
CAPITAL RESERVE FUND SCHOOL DISTRICT
AS OF: DECEMBER 31, 2025

									Income					1	ear to Date (YTD)				
DATE OF	NAME OF		HOW	BALANCE BEGIN	NEW FUNDS	CASH GAIN		BALANCE	BALANCE BEGIN	INCOME D	URING PERIOD	EXPENDED	BALANCE	GRAND TOTAL	,	CASH			
CREATION	TRUST FUND	PURPOSE	INVESTED	OF MONTH	CREATED	OR LOSSES		END OF MONTH	OF MONTH	%	AMOUNT	DURING PERIOD	END OF MONTH	PRINC & INC	NEW FUNDS	GAIN OR LOSS	WITHDRAWALS	INCOME	EXPENDED
								ECEMBER 31, 2015					DECEMBER 31, 2015	DECEMBER 31, 2015					
2007 5	SCHOOL ASBESTOS FUND	SCHOOL	CD/US TREAS	51,864.20				51,864.20	(1,462.49)	0.0780	(10.48)		(1,472.97)	50,391.23				83.65	
2003 F	REMEDIAL READING AND MATH	SCHOOL	CD/US TREAS	90,561.13				90,561.13	(1,135.22)	0.1362	(18.28)		(1,153.50)	89,407.63				146.07	
2001 9	SPECIAL EDUCATION	SCHOOL	CD/US TREAS	495,353.10				495,353.10	3,111.26	0.7448	(99.99)		3,011.27	498,364.37				798.73	
1997	MUNI SWR/THROT FERRY SCHOOL	SCHOOL	CD/US TREAS							0.0000									
1995 9	SCHOOL BUILDING CONSTRUCTION	SCHOOL	CD/US TREAS							0.0000									
1992 9	SCHOOL ROOF	SCHOOL	CD/US TREAS	(2,990.75)				(2,990.75)	6,408.20	-0.0045	0.61		6,408.81	3,418.06				(4.82)	
1992 9	SCHOOL REPAVING	SCHOOL	CD/US TREAS	(1,227.29)				(1,227.29)	2,540.00	-0.0018	0.24		2,540.24	1,312.95				(1.91)	
2004 9	SCHOOL DISTRICT REPAIR FUND	SCHOOL	CD/US TREAS	31,439.61				31,439.61	(3,665.52)	0.0473	(6.35)		(3,671.87)	27,767.74				50.73	
2004	MASTRICOLA RENOVATIONS	SCHOOL	CD/US TREAS			-	-			0.0000				-	-			-	
,	TOTALS			665.000.00				665,000.00	5,796.23	1.0000	(134.25)		5.661.98	670,661.98				1.072.45	

**Income Amount = Income net of fee (\$137.50) MARKET VALUE DECEMBER 31, 2015 669,887.98

M3-9 CRF SCHOOLS 14 REPORT OF THE TRUSTEES OF TRUST FUNDS FOR THE TOWN OF MERRIMACK, NH FOR PERSON DENNIS JUNE 30, 2016 CAPITAL RESERVE FUND SCHOOL DISTRICT AS JOE. JANUARY 31, 2016

						Principal					Income							ear to Date (YTD)		
DATE OF	NAME OF		HOW	BALANCE BEGIN	NEW FUNDS	CASH GAIN		BALANCE	BALANCE BEGIN	INCOME DU	RING PERIOD	EXPENDED	BALANCE	GRAND TOTAL			CASH			
CREATION	TRUST FUND	PURPOSE	INVESTED	OF MONTH	CREATED	OR LOSSES	WITHDRAWALS	END OF MONTH	OF MONTH	%	AMOUNT	DURING PERIOD	END OF MONTH	PRINC & INC	NE	EW FUNDS	GAIN OR LOSS	WITHDRAWALS	INCOME	EXPENDED
								IANUARY 31, 2016	i				JANUARY 31, 2016	JANUARY 31, 2016						
2007	SCHOOL ASBESTOS FUND	SCHOOL	CD/US TREAS	51,864.20				51,864.20	(1,472.97)	0.0780	(10.64)		(1,483.61)	50,380.59					73.01	
2003	REMEDIAL READING AND MATH	SCHOOL	CD/US TREAS	90,561.13				90,561.13	(1,153.50)	0.1362	(18.59)		(1,172.09)	89,389.04					127.48	
2001	SPECIAL EDUCATION	SCHOOL	CD/US TREAS	495,353.10				495,353.10	3,011.27	0.7448	(101.69)		2,909.58	498,262.68					697.04	
1997	MUNI SWR/THROT FERRY SCHOOL	SCHOOL	CD/US TREAS							0.0000										
1995	SCHOOL BUILDING CONSTRUCTION	SCHOOL	CD/US TREAS							0.0000										
1992	SCHOOL ROOF	SCHOOL	CD/US TREAS	(2,990.75)				(2,990.75)	6,408.81	-0.0045	0.62		6,409.43	3,418.68					(4.20)	
1992	SCHOOL REPAVING	SCHOOL	CD/US TREAS	(1,227.29)				(1,227.29)	2,540.24	-0.0018	0.25		2,540.49	1,313.20					(1.66)	
2004	SCHOOL DISTRICT REPAIR FUND	SCHOOL	CD/US TREAS	31,439.61				31,439.61	(3,671.87)	0.0473	(6.46)		(3,678.33)	27,761.28					44.27	
2004	MASTRICOLA RENOVATIONS	SCHOOL	CD/US TREAS							0.0000										
	TOTALS			665,000.00				665,000.00	5,661.98	1.0000	(136.51)		5,525.47	670,525.47		-			935.94	

MARKET VALUE JANUARY 31, 2016 669,967.22 **Income Amount = Income net of fees (\$141.85)



MS-9 CRF SCHOOLS 14
REPORT OF THE TRUSTEES OF TRUST FUNDS FOR THE TOWN OF MERRIMACK, NH
FOR PERIOD ENDING JUNE 30, 2016
CAPITAL RESERVE FUND SCHOOL DISTRICT

AS OF: FEBRUARY 29, 2016

						Principal					Income					1	Year to Date (YTD)	l .	
DATE OF	NAME OF		HOW	BALANCE BEGIN	NEW FUNDS	CASH GAIN		BALANCE	BALANCE BEGIN	INCOME DU	RING PERIOD	EXPENDED	BALANCE	GRAND TOTAL	,	CASH			
CREATION	TRUST FUND	PURPOSE	INVESTED	OF MONTH	CREATED	OR LOSSES	WITHDRAWALS	END OF MONTH	OF MONTH	%	AMOUNT	DURING PERIOD	END OF MONTH	PRINC & INC	NEW FUNDS	GAIN OR LOSS	WITHDRAWALS	INCOME	EXPENDED
								FEBRUARY 29, 2016					FEBRUARY 29, 2016	FEBRUARY 29, 2016					
2007	SCHOOL ASBESTOS FUND	SCHOOL	CD/US TREAS	51,864.20	-	-	-	51,864.20	(1,483.61)	0.0780	7.87	-	(1,475.74)	50,388.46	-	-	-	80.88	-
2003	REMEDIAL READING AND MATH	SCHOOL	CD/US TREAS	90,561.13	-	-	-	90,561.13	(1,172.09)	0.1362	13.75	-	(1,158.34)	89,402.79	-	-	-	141.23	-
2001	SPECIAL EDUCATION	SCHOOL	CD/US TREAS	495,353.10	-	-	-	495,353.10	2,909.58	0.7448	75.20	-	2,984.78	498,337.88	-	-	-	772.24	-
1997	MUNI SWR/THROT FERRY SCHOOL	SCHOOL	CD/US TREAS	-	-	-	-	-	-	0.0000	-	-	-	-	-	-	-	-	-
1995	SCHOOL BUILDING CONSTRUCTION	SCHOOL	CD/US TREAS	-	-	-	-	-	-	0.0000	-	-	=	-	-	-	=	-	-
1992	SCHOOL ROOF	SCHOOL	CD/US TREAS	(2,990.75)	-	-	-	(2,990.75)	6,409.43	-0.0045	(0.45)	-	6,408.98	3,418.23	-	-	-	(4.65)	-
1992	SCHOOL REPAVING	SCHOOL	CD/US TREAS	(1,227.29)	-	-	-	(1,227.29)	2,540.49	-0.0018	(0.18)	-	2,540.31	1,313.02	-	-	-	(1.84)	-
2004	SCHOOL DISTRICT REPAIR FUND	SCHOOL	CD/US TREAS	31,439.61	-	-	-	31,439.61	(3,678.33)	0.0473	4.78	-	(3,673.55)	27,766.06	-	-	=	49.05	-
2004	MASTRICOLA RENOVATIONS	SCHOOL	CD/US TREAS	Ξ	-	-	=	=	=	0.0000	-	-	=	Ξ	-	-	Ξ	-	=
	TOTALS			665,000.00	-	-	-	665,000.00	5,525.47	1.0000	100.97	-	5,626.44	670,626.44	-	-	-	1,036.91	-

^{**}Income Amount = Income net of fees (\$141.90)

MARKET VALUE FEBRUARY 29, 2016

670,308.69

MS-9 CRF SCHOOLS 14 REPORT OF THE TRUSTEES OF TRUST FUNDS FOR THE TOWN OF MERRIMACK, NH FOR PERIOD ENDING JUNE 30, 2016

CAPITAL RESERVE FUND SCHOOL DISTRICT AS OF: MARCH 31, 2016

						Principal					Income					,	Year to Date (YTD)		
DATE OF	NAME OF		HOW	BALANCE BEGIN	NEW FUNDS	CASH GAIN		BALANCE	BALANCE BEGIN	INCOME DU	RING PERIOD	EXPENDED	BALANCE	GRAND TOTAL	,	CASH			
CREATION	TRUST FUND	PURPOSE	INVESTED	OF MONTH	CREATED	OR LOSSES	WITHDRAWALS	END OF MONTH	OF MONTH	%	AMOUNT	DURING PERIOD	END OF MONTH	PRINC & INC	NEW FUNDS	GAIN OR LOSS	WITHDRAWALS	INCOME	EXPENDED
							/*	MARCH 31, 2016			*	**/***	MARCH 31, 2016	MARCH 31, 2016					
2007	SCHOOL ASBESTOS FUND	SCHOOL	CD/US TREAS	51,864.20	=	=	(2,373.02)	49,491.18	(1,475.74)	0.0781	(4.87)	2,373.02	892.41	50,383.59	-	-	(2,373.02)	76.01	2,373.02
2003	REMEDIAL READING AND MATH	SCHOOL	CD/US TREAS	90,561.13	-	-	(4,143.57)	86,417.56	(1,158.34)	0.1363	(8.51)	4,143.57	2,976.72	89,394.28	-	-	(4,143.57)	132.72	4,143.57
2001	SPECIAL EDUCATION	SCHOOL	CD/US TREAS	495,353.10	-	-	(22,664.60)	472,688.50	2,984.78	0.7455	(46.57)	22,664.60	25,602.81	498,291.31	-	-	(22,664.60)	725.67	22,664.60
1997	MUNI SWR/THROT FERRY SCHOOL	SCHOOL	CD/US TREAS	-	-	-	-	=	-	0.0000	-	-	=	=	-	-	=	-	-
1995	SCHOOL BUILDING CONSTRUCTION	SCHOOL	CD/US TREAS	=	-	-	-	=	-	0.0000	-	-	=	=	-	-	=	-	-
1992	SCHOOL ROOF	SCHOOL	CD/US TREAS	(2,990.75)	-	-	2,990.75	=	6,408.98	0.0000	-	(2,990.75)	3,418.23	3,418.23	-	-	2,990.75	(4.65)	(2,990.75)
1992	SCHOOL REPAVING	SCHOOL	CD/US TREAS	(1,227.29)	-	-	1,227.29	-	2,540.31	0.0000	-	(1,227.29)	1,313.02	1,313.02	-	-	1,227.29	(1.84)	(1,227.29)
2004	SCHOOL DISTRICT REPAIR FUND	SCHOOL	CD/US TREAS	31,439.61	-	-	(6,011.81)	25,427.80	(3,673.55)	0.0401	(2.51)	6,011.81	2,335.75	27,763.55	-	-	(6,011.81)	46.54	6,011.81
2004	MASTRICOLA RENOVATIONS	SCHOOL	CD/US TREAS	-	-	-	-	=	-	0.0000	-	-	=	=	-	=	=	-	-
	TOTALS			665,000.00	-	-	(30,974.96)	634,025.04	5,626.44	1.0000	(62.46)	30,974.96	36,538.94	670,563.98	-	-	(30,974.96)	974.45	30,974.96

MARKET VALUE MARCH 31, 2016

670,442.48

^{*}Income Amount = Income net of fees (\$132.82)

**Reversal of transfer of \$35,000 from Income to Principal from May, 2014 to cover purchase of securities

**Transfer from Income to Principal for the School Roof (\$2,853.91) and School Repaving Funds (\$1,171.14) to cover Principal Overdrafts.

MS-9 CRF SCHOOLS 14 REPORT OF THE TRUSTEES OF TRUST FUNDS FOR THE TOWN OF MERRIMACK, NH FOR PERIOD ENDING JUNE 30, 2016 CAPITAL RESERVE FUND SCHOOL DISTRICT AS OF: APRIL 30, 2016

						Principal					Income					,	Year to Date (YTD)		
DATE OF	NAME OF		HOW	BALANCE BEGIN	NEW FUNDS	CASH GAIN		BALANCE	BALANCE BEGIN	INCOME DU	RING PERIOD	EXPENDED	BALANCE	GRAND TOTAL	,	CASH			
CREATION	TRUST FUND	PURPOSE	INVESTED	OF MONTH	CREATED	OR LOSSES	WITHDRAWALS	END OF MONTH	OF MONTH	%	AMOUNT	DURING PERIOD	END OF MONTH	PRINC & INC	NEW FUNDS	GAIN OR LOSS	WITHDRAWALS	INCOME	EXPENDED
								APRIL 30, 2016			•		APRIL 30, 2016	APRIL 30, 2016					
			4																
2007	SCHOOL ASBESTOS FUND	SCHOOL	CD/US TREAS	49,491.18	-	-	-	49,491.18	892.41	0.0781	18.03	-	910.44	50,401.62	-	-	(2,373.02)	94.04	2,373.02
2003	REMEDIAL READING AND MATH	SCHOOL	CD/US TREAS	86,417.56	-	-	-	86,417.56	2,976.72	0.1363	31.47	-	3,008.19	89,425.75	-	-	(4,143.57)	164.19	4,143.57
2001	SPECIAL EDUCATION	SCHOOL	CD/US TREAS	472,688.50	=	=	=	472,688.50	25,602.81	0.7455	172.11	-	25,774.92	498,463.42	=	=	(22,664.60)	897.78	22,664.60
1997	MUNI SWR/THROT FERRY SCHOOL	SCHOOL	CD/US TREAS	-	-	-	-	-	-	0.0000	-	-	-	-	-	-	-	-	-
1995	SCHOOL BUILDING CONSTRUCTION	SCHOOL	CD/US TREAS	-	=	=	=	-	-	0.0000	-	-	-	=	=	=	-	=	-
1992	SCHOOL ROOF	SCHOOL	CD/US TREAS	-	-	-	-	-	3,418.23	0.0000	-	-	3,418.23	3,418.23	-	-	2,990.75	(4.65)	(2,990.75)
1992	SCHOOL REPAVING	SCHOOL	CD/US TREAS	=	-	-	-	=	1,313.02	0.0000	-	-	1,313.02	1,313.02	-	-	1,227.29	(1.84)	(1,227.29)
2004	SCHOOL DISTRICT REPAIR FUND	SCHOOL	CD/US TREAS	25,427.80	=	=	=	25,427.80	2,335.75	0.0401	9.26	-	2,345.01	27,772.81	=	=	(6,011.81)	55.80	6,011.81
2004	MASTRICOLA RENOVATIONS	SCHOOL	CD/US TREAS	-	-	-	-	-	-	0.0000	-	-	-	-	-	-	-	-	-
	TOTALS			634,025.04	-	-	-	634,025.04	36,538.94	1.0000	230.87	-	36,769.81	670,794.85	-	-	(30,974.96)	1,205.32	30,974.96

*Income Amount = Income net of fees (\$142.36)

MARKET VALUE APRIL 30, 2016

670,749.85

MS-9 CRF SCHOOLS 14 REPORT OF THE TRUSTEES OF TRUST FUNDS FOR THE TOWN OF MERRIMACK, NH FOR PERIOD ENDING JUNE 30, 2016 CAPITAL RESERVE FUND SCHOOL DISTRICT AS OF: May 31, 2016

						Principal					Income						Year to Date (YTD)		
DATE OF	NAME OF		HOW	BALANCE BEGIN	NEW FUNDS	CASH GAIN		BALANCE	BALANCE BEGIN	INCOME DU	RING PERIOD	EXPENDED	BALANCE	GRAND TOTAL	,	CASH			
CREATION	TRUST FUND	PURPOSE	INVESTED	OF MONTH	CREATED	OR LOSSES	WITHDRAWALS	END OF MONTH	OF MONTH	%	AMOUNT	DURING PERIOD	END OF MONTH	PRINC & INC	NEW FUNDS	GAIN OR LOSS	WITHDRAWALS	INCOME	EXPENDED
								May 31, 2016			*		May 31, 2016	May 31, 2016					
2007	COLLOGY ASSESSED SUMB		00/110 705 10	40 404 40						0.0704	(0.00)		242.45	50.404.00			(0.070.00)		2.272.02
2007	SCHOOL ASBESTOS FUND	SCHOOL	CD/US TREAS	49,491.18	-	-	•	49,491.18	910.44	0.0781	(0.29)		910.15	50,401.33	-	-	(2,373.02)	93.75	2,373.02
2003	REMEDIAL READING AND MATH	SCHOOL	CD/US TREAS	86,417.56	-	-	-	86,417.56	3,008.19	0.1363	(0.50)	-	3,007.69	89,425.25	-	-	(4,143.57)	163.69	4,143.57
2001	SPECIAL EDUCATION	SCHOOL	CD/US TREAS	472,688.50	=	=	=	472,688.50	25,774.92	0.7455	(2.70)	=	25,772.22	498,460.72	-	-	(22,664.60)	895.08	22,664.60
1997	MUNI SWR/THROT FERRY SCHOOL	SCHOOL	CD/US TREAS	=	=	=	=	-	-	0.0000	=	=	=	=	-	-	-	=	-
1995	SCHOOL BUILDING CONSTRUCTION	SCHOOL	CD/US TREAS	=	=	=	=	-	-	0.0000	=	=	=	=	-	-	-	=	-
1992	SCHOOL ROOF	SCHOOL	CD/US TREAS	=	=	=	=	-	3,418.23	0.0000	=	=	3,418.23	3,418.23	-	-	2,990.75	(4.65)	(2,990.75)
1992	SCHOOL REPAVING	SCHOOL	CD/US TREAS	-	-	-	-	-	1,313.02	0.0000	-	-	1,313.02	1,313.02	-	-	1,227.29	(1.84)	(1,227.29)
2004	SCHOOL DISTRICT REPAIR FUND	SCHOOL	CD/US TREAS	25,427.80	=	=	=	25,427.80	2,345.01	0.0401	(0.15)	=	2,344.86	27,772.66	-	-	(6,011.81)	55.65	6,011.81
2004	MASTRICOLA RENOVATIONS	SCHOOL	CD/US TREAS	=	-	-	=	-	-	0.0000	-	=	=	=	-	=	-	-	-
	TOTALS			634,025.04	-	-	-	634,025.04	36,769.81	1.0000	(3.64)	-	36,766.17	670,791.21	-	-	(30,974.96)	1,201.68	30,974.96

*Income Amount = Income net of fees (\$137.84)

MARKET VALUE May 31, 2016

670,863.21

MS-9 CRF SCHOOLS 14
REPORT OF THE TRUSTEES OF TRUST FUNDS FOR THE TOWN OF MERRIMACK, NH
FOR PERIOD ENDING JUNE 30, 2016
CAPITAL RESERVE FUND SCHOOL DISTRICT

AS OF: June 30, 2016

						Principal					Income				Year to Date (YTD)				
DATE OF	NAME OF		HOW	BALANCE BEGIN	NEW FUNDS	CASH GAIN		BALANCE	BALANCE BEGIN	INCOME DU	RING PERIOD	EXPENDED	BALANCE	GRAND TOTAL	,	CASH			
CREATION	TRUST FUND	PURPOSE	INVESTED	OF MONTH	CREATED	OR LOSSES	WITHDRAWALS	END OF MONTH	OF MONTH	%	AMOUNT	DURING PERIOD	END OF MONTH	PRINC & INC	NEW FUNDS	GAIN OR LOSS	WITHDRAWALS	INCOME	EXPENDED
					**		**	June 30, 2016			*	**	June 30, 2016	June 30, 2016					
			6																
2007	SCHOOL ASBESTOS FUND	SCHOOL	CD/US TREAS	49,491.18	-	-	(49,491.18)	-	910.15	0.0000	-	(910.15)	-	-	-	-	(51,864.20)	93.75	1,462.87
2003	REMEDIAL READING AND MATH	SCHOOL	CD/US TREAS	86,417.56	-	-	-	86,417.56	3,007.69	0.1363	(6.92)	-	3,000.77	89,418.33	-	-	(4,143.57)	156.77	4,143.57
2001	SPECIAL EDUCATION	SCHOOL	CD/US TREAS	472,688.50	-	-	=	472,688.50	25,772.22	0.7455	(37.84)	-	25,734.38	498,422.88	=	-	(22,664.60)	857.24	22,664.60
1997	MUNI SWR/THROT FERRY SCHOOL	SCHOOL	CD/US TREAS	-	-	-	-	-	-	0.0000	-	-	-	-	-	-	-	-	-
1995	SCHOOL BUILDING CONSTRUCTION	SCHOOL	CD/US TREAS	-	-	-	=	-	-	0.0000	-	-	-	-	=	-	=	-	=
1992	SCHOOL ROOF	SCHOOL	CD/US TREAS	-	-	-	=	-	3,418.23	0.0000	-	-	3,418.23	3,418.23	=	-	2,990.75	(4.65)	(2,990.75)
1992	SCHOOL REPAVING	SCHOOL	CD/US TREAS	-	-	-	-	-	1,313.02	0.0000	-	-	1,313.02	1,313.02	-	-	1,227.29	(1.84)	(1,227.29)
2004	SCHOOL DISTRICT REPAIR FUND	SCHOOL	CD/US TREAS	25,427.80	49,491.18	-	=	74,918.98	2,344.86	0.1182	(6.00)	910.15	3,249.01	78,167.99	49,491.18	-	(6,011.81)	49.65	6,921.96
2004	MASTRICOLA RENOVATIONS	SCHOOL	CD/US TREAS	=	-	-	-	-	-	0.0000	-	-	-	=	-	=	-	-	-
	TOTALS			634,025.04	49,491.18	-	(49,491.18)	634,025.04	36,766.17	1.0000	(50.76)	_	36,715.41	670,740.45	49,491.18	-	(80,466.14)	1,150.92	30,974.96

^{*} Income Amount = Income net of fees (\$142.45)

MARKET VALUE June 30, 2016

670,847.45

^{**} In June, 2016, the balance of the School Asbestos Fund was transferred to the School District Repair Fund.
In Income, the transfer is represented as a negative (910.15) to the School Asbestos Fund and a positive 910.15 in the "Expended during Period" column.

MS-9 CRF SCHOOLS 16
REPORT OF THE TRUSTEES OF TRUST FUNDS FOR THE TOWN OF MERRIMACK, NH
FOR PERIOD ENDING JUNE 30, 2016
CAPITAL RESERVE FUND SCHOOL DISTRICT

						Principal					Income						
DATE OF	NAME OF		HOW	BALANCE BEGIN	NEW FUNDS	CASH GAIN		BALANCE	BALANCE BEGIN	INCOME DU	INCOME DURING YEAR		BALANCE	GRAND TOTAL	BEG OF YEAR	UNREALIZED	END OF YEAR
CREATION	TRUST FUND	PURPOSE	INVESTED	OF YEAR	CREATED	OR LOSSES	WITHDRAWALS	END OF YEAR	OF YEAR	%	AMOUNT	DURING YEAR	END OF YEAR	PRINC & INC	FAIR VALUE	ANNUAL GAINS	FAIR VALUE
				(JULY 1, 2015)					(JULY 1, 2015)					JUNE 30, 2016			(PRIN ONLY)
<u> </u>																	<u>-</u>
2007	SCHOOL ASBESTOS FUND	SCHOOL	CD/US TREAS/FED	51,864.20	-	-	(51,864.20)	-	(1,556.62)	-	93.75	1,462.87	-	-	59,007.58	-	-
2003	REMEDIAL READING AND MATH	SCHOOL	CD/US TREAS/FED	90,561.13	-	-	(4,143.57)	86,417.56	(1,299.57)	0.1363	156.77	4,143.57	3,000.77	89,418.33	104,695.01	(1,879.60)	84,537.96
2001	SPECIAL EDUCATION	SCHOOL	CD/US TREAS/FED	495,353.10	-	-	(22,664.60)	472,688.50	2,212.54	0.7455	857.24	22,664.60	25,734.38	498,422.88	583,575.24	(1,469.09)	471,219.41
1997	MUNI SWR/THROT FERRY SCHOOL	SCHOOL	CD/US TREAS/FED	-	-	-	-	-	-	-	-	-	-	-	-	-	-
1995	SCHOOL BUILDING CONSTRUCTION	SCHOOL	CD/US TREAS/FED	-	-	-	-	-	-	-	-	-	-	-	-	-	-
1992	SCHOOL ROOF	SCHOOL	CD/US TREAS/FED	(2,990.75)	-	-	2,990.75	-	6,413.64	-	(4.65)	(2,990.75)	3,418.24	3,418.24	4,000.92	3,231.68	3,231.68
1992	SCHOOL REPAVING	SCHOOL	CD/US TREAS/FED	(1,227.28)	-	-	1,227.29	0.01	2,542.14	-	(1.84)	(1,227.29)	1,313.01	1,313.02	1,536.73	1,241.35	1,241.36
2004	SCHOOL DISTRICT REPAIR FUND	SCHOOL	CD/US TREAS/FED	31,439.60	49,491.18	-	(6,011.81)	74,918.97	(3,722.60)	0.1182	49.65	6,921.96	3,249.01	78,167.98	(82,699.70)	(1,017.33)	73,901.64
2004	MASTRICOLA RENOVATIONS	SCHOOL	CD/US TREAS/FED	-	-	-	-	-	-	-	-	-	-	-	-	-	-
	TOTALS			665,000.00	49,491.18	-	(80,466.14)	634,025.04	4,589.53	1.00	1,150.92	30,974.96	36,715.41	670,740.45	670,115.78	107.01	634,132.04

MS-10 CRF SCHOOLS 14
REPORT OF THE TRUSTEES OF TRUST FUNDS FOR THE TOWN OF MERRIMACK, NH
FOR PERIOD ENDING JUNE 30, 2016
CAPITAL RESERVE FUND SCHOOL DISTRICT

				PRINCIPAL					INCOME					PRINCIPAL ONLY	
# SHS	HOW INVESTED DESCRIPTION OF INVESTMENT	BALANCE BEG YEAR	PURCHASES	CAPITAL GAINS	PROCEEDS FROM SALES	GAINS/LOSSES FROM SALES	BALANCE END YEAR	BALANCE BEG YEAR	INCOME RECEIVED	EXPENDED DURING YR	BALANCE END YEAR	GRAND TOTAL PRINC AND INCOME	BEG OF YEAR FAIR VALUE	UNREALIZED ANNUAL GAINS	END OF YEAR FAIR VALUE
0.000	FIDELTY INST MONEY MARKET TRASURY	0.00	259,025.04	0.00	0.00	0.00	259,025.04	4,589.53	127.33		36,715.41	295,740.45	0.00	0.00	259,025.04
	FIXED INCOME														
50,000.00	BERKSHIRE BK PITTSFIELD CD .7%	0.00	50,000.00	0.00	0.00	0.00	50,000.00		0.00			50,000.00	0.00	16.00	50,016.00
100,000.00	BMO HARRIS BANK NA CD .75%	0.00	100,000.00	0.00	0.00	0.00	100,000.00		0.00			100,000.00	0.00	(10.00)	99,990.00
25,000.00	BMO HARRIS BANK NA CD .8%	0.00	25,000.00	0.00	0.00	0.00	25,000.00		0.00			25,000.00	0.00	39.75	25,039.75
25,000.00	BMO HARRIS BANK NA CD 1.05%	0.00	25,000.00	0.00	0.00	0.00	25,000.00		0.00			25,000.00	0.00	20.00	25,020.00
0.00	CUSTOMERS BANK CD .55%	125,000.00	0.00	0.00	125,000.00	0.00	0.00		693.15			0.00	125,165.00	0.00	0.00
0.00	FIRST BK & TRUST/LUBBOCK CD .65%	0.00	100,000.00	0.00	100,000.00	0.00	0.00		323.81			0.00	0.00	0.00	0.00
0.00	INVESTORS SAVINGS BANK NJ CD .55%	125,000.00	0.00	0.00	125,000.00	0.00	0.00		514.21			0.00	125,108.75	0.00	0.00
0.00	PACIFIC WESTERN BANK CD .55%	250,000.00	0.00	0.00	250,000.00	0.00	0.00		346.57			0.00	250,172.50	0.00	0.00
100,000.00	SANTANDER BANK NA CD .8%	0.00	100,000.00	0.00	0.00	0.00	100,000.00		0.00			100,000.00	0.00	27.00	100,027.00
75,000.00	SONA BANK CD .9%	0.00	75,000.00	0.00	0.00	0.00	75,000.00		0.00			75,000.00	0.00	14.25	75,014.25
0.00	SYNOVUS BANK GA CD .5%	115,000.00	0.00	0.00	115,000.00	0.00	0.00		573.42			0.00	115,046.00	0.00	0.00
0.00	WASHINGTON TRUST CO CD .5%	50,000.00	0.00	0.00	50,000.00	0.00	0.00		250.00			0.00	50,034.00	0.00	0.00
	TOTAL PRINCIPAL	665,000.00	734,025.04	0.00	765,000.00	0.00	634,025.04	4,589.53	2,828.49	30,974.96	36,715.41	670,740.45	665,526.25	107.00	634,132.04

Name of Bank - Cambridge Trust Company

Fees Paid: \$1,677.57 Expenses Paid: \$0.00

Were these fees and expenses paid for totally from income? 100% Income

^{*}Total Income Received \$2,828.49 has not been reduced by fees allocated to income of \$1,677.57 Net income received totals \$1,150.92 (\$2,828.49-\$1,677.57)