Status of Recycling Markets in the Northeast

Merrimack NH Town Council Meeting January 9, 2020

Reagan Bissonnette, Executive Director Bonnie Bethune, Member Services Manager Northeast Resource Recovery Association



About NRRA

- Recycling nonprofit
- 400+ members, primarily municipalities
- Founded nearly 40 years ago



Cooperative Marketing and Purchasing



Enable communities to manage their own recycling programs



40 programs, including single stream and municipal solid waste



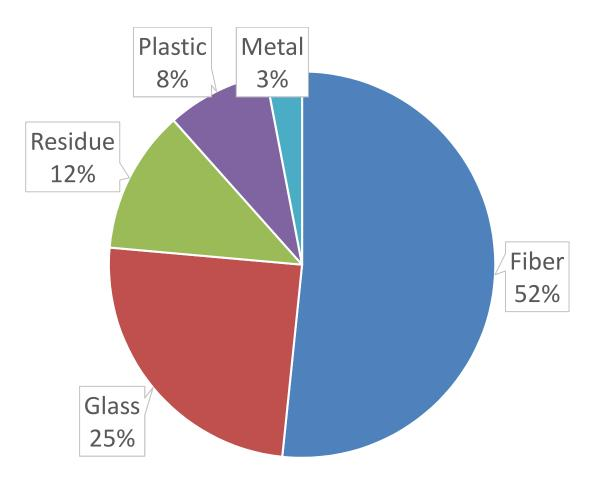
Connect sellers of recyclables to purchasers



Education

- Workshops
- Facility tours
- Annual conference
- Technical assistance
- School Club programs

Average Outbound Ton (by weight)



Source: Northeast Recycling Council (2019)

Positive: Typically requires less space and equipment for collection and storage

Negative: Typically lower value commodities because more contamination

Higher contamination key factor leading to China's National Sword Policy

Single Stream Recycling (versus source separation)

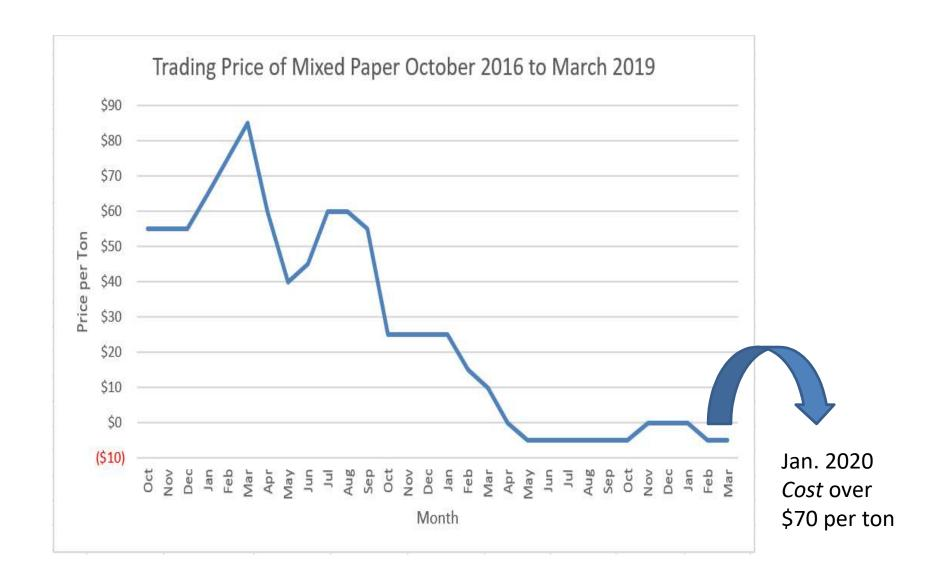
China's National Sword Policy

- Ban effective Jan. 1, 2018
- All plastics, unsorted mixed paper & textiles
- Some glass and metals
- 0.5% contamination limit versus prior 2%



Fibers

- Biggest impact from China's National Sword
- Pre-Sword,
 China
 purchased 55%
 of world's scrap
 paper



(Source: NRRA)



Domestic investment in paper mills

Silver Lining

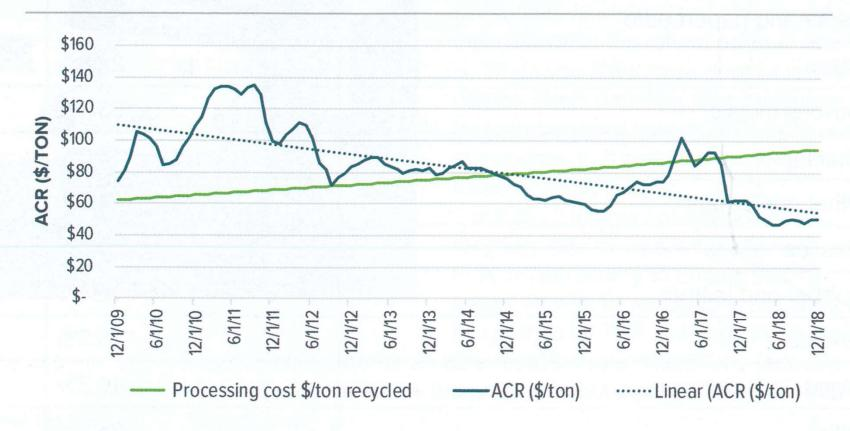


22 new and existing mills increasing capacity for mixed paper



Source: Northeast Recycling Council (Aug. 2019)

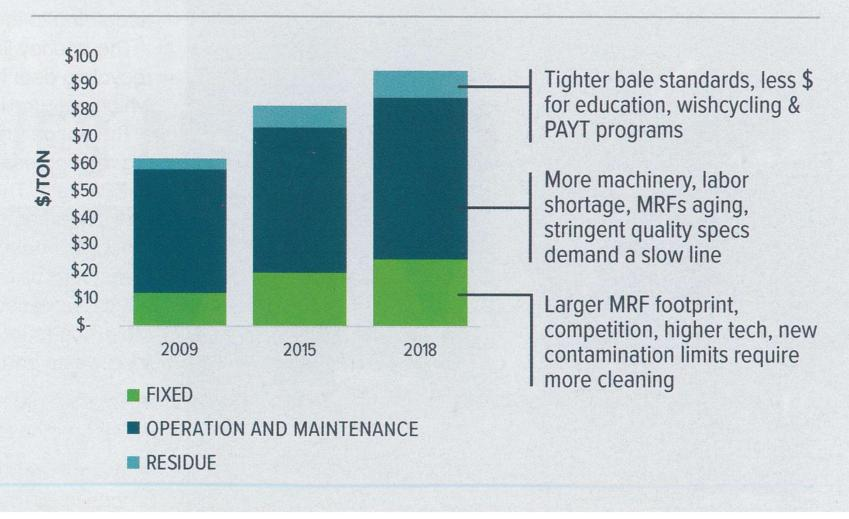
ACR* (\$/TON) AND MRF PROCESSING COST



*ACR is short for average commodity revenue and represents the blended value of materials moving through a facility.

Source: Resource Recycling Dec. 2019

MRF PROCESSING COSTS IN DETAIL



Source: Resource Recycling Dec. 2019

Materials Recovery Facility Financials

Tipping Fee with Contract (Calendar year 2018)	\$38	.00
Processing Costs (Calendar year 2018; July - Sept 2019)	\$82.00	\$83.00
Commodity Value Per Ton with Residuals (April - June 2019; July - Sept 2019)	¢ 45.00	¢24.05
-24% change	\$45.83	\$34.85

Source: Northeast Recycling Council (2019)

Trends We're Seeing



Tipping fees over \$100 per ton for recycling



\$5 credit if glass removed in some cases



Fixed flat rate and revenue/cost sharing options



Steep cost increases for mixed paper in recent weeks

Sample Single Stream Pricing

	Cost/Ton	Cost/ton
Spot Market Costs	w/ Glass	w/o Glass
Waste Management - Rochester	\$143	\$123
Waste Management - Billerica	\$103	\$83
Proposed Contract Costs		
MA Facility	\$105	n/a
ME Facility (w/Flat Rate)	\$155	n/a
ME Facility (w/Revenue/Cost Share)	\$125	n/a
Springfield MA MRF	\$145	\$140

Delivered pricing only as of 1/7/20; all pricing

NOTE: THERE ARE NO SINGLE STREAM MRFS IN NEW HAMPSHIRE

subject to change (snapshot in time only)



STAY CONNECTED

Reagan Bissonnette

Executive Director

rbissonnette@nrra.net

Bonnie Bethune

Member Services Manager

bbethune@nrra.net

FACEBOOK | Sign up for our monthly newsletters!